children Sheriff youth partners
inkind regulations collaborate United Way ju
Crisis Services Partial Hospitalization Early Learning Outpatient MacClermont County Mental Health and Recovery Board Board of Directors young adults children's protective services Greater Cincinnati Foundation Cli Job and Family Services Annual Report to the Comm resources operations volunteers parents staff babies finance certifications Foster Care schools Training stakeholders police

www.child-focus.org





In 2010-2011, Child Focus, Inc. (CFI) directly served over 5,000 youth, ages prenatal to young adulthood. Child Focus also served over 20,000 people when including the families of youth served, prevention, training and other community services including Crisis Hotline and Crisis Response Team. A private, not-for-profit 501(c)(3) agency, its 254 staff, 947 volunteers and 35 foster families helped provide a broad range of early learning, mental health, school, foster care and community services. With an agency budget of over \$12 million dollars, the spectrum of services includes Head Start and early learning programs for children ages prenatal to Kindergarten, parenting education and support, partial hospitalization, mental health prevention and support services in schools, foster care, independent living and Life Skills preparation, family stability, outpatient individual, family and group therapy, diagnostic testing, psychiatric and mobile crisis services, management of a county-wide 24-hour crisis hotline (528-SAVE), community CFI provided these services in over 70 locations and in programs and professional training. hundreds of homes in Clermont County and surrounding southwest Ohio communities, including an outpatient mental health office in Brown County and foster homes in Clermont, Hamilton, Brown and Warren counties. In addition to serving the Greater Cincinnati area, Child Focus community programs and trainings, including school violence, bullying and child abuse prevention, reached tristate and national markets.

CFI's mission is to join with communities in strengthening families and improving the quality of life for children. Federal, state and local government grant funds and contracts with other agency and school partners, private fees, insurance and a sliding fee scale allow us to serve our families. We are leaders in the industries of early childhood and behavioral health through our ability to create responsive and innovative programs in collaboration with families, community agencies and institutions. Our early care and education, prevention and treatment programs improved coping mechanisms, provided support, promoted school readiness and success and encouraged growth and self-sufficiency for the families in our community.

Creative arts
Knowledge
Development
School readiness
Early Head Start Reasoning
Helping babies thriveLogic
Parenting Kindergarten Enrichment
Community support
Summer Bridge

Head Start
Expression
Physical health
Learning
Feerly Learning
Kindergarten partnerships
Early Learning Centers
Language acquisition
Social emotional
Literacy
Math skills

## **EARLY LEARNING**

Child Focus Early Learning Programs provide the building blocks for the future success of young children in our community. Our programs are designed to ensure more children are ready to learn and ready to succeed in school. In 2010-2011, Child Focus Early Learning Programs served closed to a thousand children ages 0-5. Our educational programs supported young infants, toddlers and preschoolers as well as Kindergarten and school-age children.

### **FAMILY ENGAGEMENT**

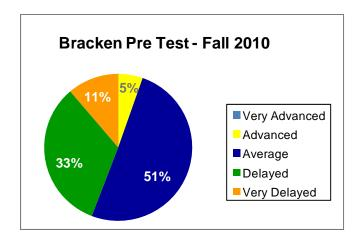
Family Engagement is the cornerstone of Head Start and a crucial component of our early learning programs. Child Focus respects parents as the first and most important teacher, we strive to support family well-being, promote positive parent-child relationship, engage families in transitions, help families establish connections to peers and community, and support families as advocates and learners. In 2010-2011, Parenting Education, followed by Emergency/Crisis intervention and assistance in meeting basic needs of food, clothing and shelter, continued to be the number one need for our families.

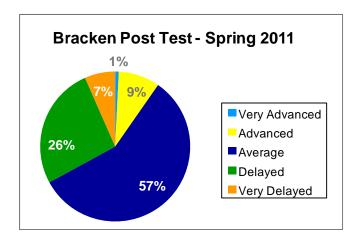
A staff of 120 employees delivers high quality early learning services reaching over 1,000 children every year.



### SCHOOL READINESS

Research continues to demonstrate the strong link between high quality programs and school success. Positive early learning experiences contribute to later academic success, laying the foundations for socio-emotional growth, literacy and quantitative skills. The goal of Child Focus is to promote school readiness through the delivery of comprehensive high quality early learning experiences designed to equip young children with the skills they will need to succeed. The Bracken measures receptive skills in identifying colors, letters, numbers, sizes and comparisons and shapes. This assessment is believed to provide an indicator of school readiness through a normed scoring system. Below you will find a summary of our accomplishment for school year 2010-2011.





# BRACKEN RESULTS- SCHOOL YEAR 2010/2011

The Bracken School Readiness Composite – Receptive (Bracken SRC-R), a kindergarten readiness measurement, is completed with all kindergarten bound children twice each year. This assessment defines what a child knows in five areas:

- Color recognition
- Letter Recognition
- Number Recognition and Counting
- Sizes and Comparisons
- Shapes

During the 2010-2011 school year, the Bracken assessment was completed with 224 children in the fall and 260 children in the spring. Analysis of Bracken baseline data shows that 44% of our children were in the Delayed or Very Delayed category in the fall.

The spring Bracken assessment data highlights the progress children are making in these kindergarten readiness skill areas. In spring, the children in the Delayed and Very Delayed categories dropped to 33%, just two thirds of the children originally found in this category. Also, a full 10% of children are in the Advanced and Very Advanced categories, up from only 5% in the fall. Most children are in the average category, indicating a readiness for kindergarten academic skills, with 67% being measured at either Average or Above Average.

### **HEALTH INDICATORS**

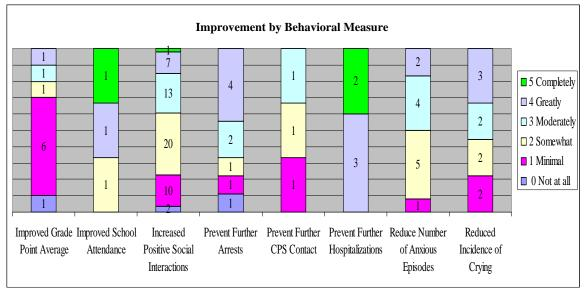
We recognize optimal health is imperative to children's success. In partnership with parents we strive to promote optimal health, ensure children have ongoing access to health care and meet the specific health needs of children. As a result of our focus on health:

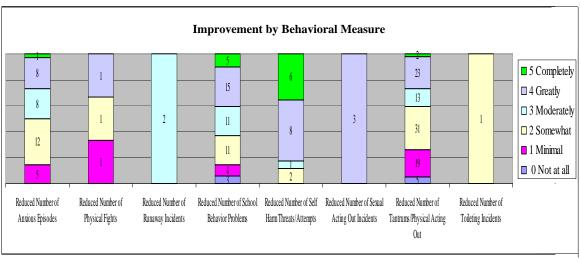
- 45 children were assisted to obtain health care coverage
- 43 children were assisted to establish a medical home
- 34 children were identified with vision deficits and received evealasses
- 5 children were treated for mild to moderate hearing loss
- 82 children with health conditions and/or dietary restrictions requiring specific care were served, plans of care written, and staff trained to meet those needs
- 127 children were assisted to establish a dental home
- 119 children received needed dental treatment
- 27 past due on immunizations at enrollment received needed vaccinations



### **IMPROVING BEHAVIOR**

Upon intake, parents and guardians are asked to indicate one measurable behavior or event that they wish to see less of or more of. Each April and October all active clients complete follow up outcomes. They are reminded of the choices they selected upon intake. The follow form asks the parent/guardian to indicate whether the indicator they chose has improved or been prevented completely, greatly, moderately, somewhat, minimally, or not at all. By measurable behavior, the rate of improvement reported is reflected in the graphs. Child Focus provides mental health services that parents and caregivers report are helpful and informative, as well as provide meaningful information, such as how to implement treatment recommendations in the home and educational settings. Behavioral indicators and additional service outcomes are from the first half of the 2011 calendar year.





### ADDITIONAL SERVICE OUTCOMES

**93**% of parents with children in **partial hospitalization** indicated improvement in their child's identified behavioral indicator.

**95% of** parents utilizing **crisis intervention services** reported that they felt more in control following the service. The average amount of improvement reported is 20% or 2 points on a 5 point likert scale.

**100** % of parents receiving **therapeutic support services** reported the service was effective with a score of 8 or higher on a 10 point scale.

**100%** of parents receiving **juvenile court home-based services** reported the service was helpful and effective with services through the telephone survey.

**100%** of Parents and Guardians report that their question or concern about their child was answered through the **diagnostic process** and that that the evaluation provided them with new and useful information about their child's strengths and difficulties.



Life Skills

Open your home Managing stress

# **Home Care**

Changing behavior Making better choices Being safe story Moving from victim to survivor Independent Living Caring foster parents Telling my story

Dealing with loss Family Stability Building on strengths Foster Care Coping with change

Be a foster parent Loving home

### **KEEPING CHILDREN IN FOSTER CARE SAFE & HEALTHY**

Children placed in Child Focus, Inc. Foster Care benefit from placement stability and continuity of care. Agency foster caregivers are adequately screened, trained and supported to provide care to children placed. Moreover, program staff effectively match the children and families according to the caregivers preferences and ability to meet the needs of the child. Child Focus, Inc. foster care provides consistent, stable out of home care for children who are unable to live with their biological parents. 2010-2011 outcomes are below.

100%

 Foster Youth Reported Satisfaction with their Foster Care Placement and supportive placement services.

100%

 School Age Foster Children met school attendance guidelines. 86% of foster children evidenced passing grades in 100% of academic subjects.

100%

Children in Foster Care are Safe from Abuse.



Prevention

Changing behavior Managing stress Making better choices

Building on strengths **School Based Mental Hea** 

Dealing with loss

#### REMOVING BARRIERS TO LEARNING

School-Based services are designed to promote positive mental health, provide early identification of psychological and social problems to reduce non-cognitive barriers to learning, and reduce the risk factors associated with school failure. Specialists work with students and their families to develop effective coping skills, reduce problem behavior and achieve school success. The levels of service provided in the schools include: prevention, consultation, Community Psychiatric Supportive Treatment (CPST) which is commonly referred to as Case Management, and crisis intervention. Outcomes below are from the 2010-2011 school year.

93% of all students served indicated that they were making or maintaining progress toward individual goals.

95% of school staff surveyed indicated that they agree or strongly agree with the statement, "School-Based Mental Health Staff are needed in this school."

95% of the school staff surveyed indicated that they agree or strongly agree to the statement, "I would recommend School-Based Mental Health services to other schools and teachers."

# **Student Quotes:**

- I have the ability to manage my problems when they arise.
- I would tell other students to get help if I thought they needed it.
- I am successful at school.
- I am able to show people how I feel in ways that don't get me in trouble.

# **Teacher Quotes**

• The students learned skills and used them to be more successful in the classroom.

• I have received positive comments about School-Based staff's impact on the students.





### **AUDIT**

The final audit report for Fiscal Year ending June 30, 2011 was conducted in accordance with auditing standards generally accepted in the United States of America, the standards applicable to financial audits contained the Government Auditing Standards, issued by the Controller General of the United States; and OMB Circular A-133. The audit did not contain any non-compliances, any questioned costs, any instances of non-compliance with any funding sources, or reveal any material weaknesses in the agency's internal control system.

Child Focus Inc.
Statement of Activities
Year Ended June 30, 2011

Support:	
Federal grants	3,601,614
State subsidies	1,507,863
Title XIX and other federal funds	2,269,438
School District contracts	186,246
Therapeutic Foster Care funds	821,584
Early Head Start	995,611
In kind program revenue	422,057
United Way	237,353
Contributions	49,056
Revenue:	,
Day care funds	491,402
Fees:	
Self Pay	54,645
Agency	232,464
Miscellaneous income	179,383
Special events less expenses of \$14,649	4,761
Child/Adult Care Food Program reimbursement	221,166
Homebased Intervention	253,630
Ohio Children's Trust Fund	62,643
Day Treatment	288,671
Interest income	131,308
Rental Income	52,906
Unrealized gain on investment	1,339
Gain on sale of property and equipment	13,617
Release from restrictions	-
Total support and revenue	12,147,882
Expenses:	
Program services	10,505,513
Management and general	1,841,435
Fundraising	13,429
Change in net assets	(212,495)
Net assets, beginning of year	6,874,923
Net assets, end of year	6,662,428



Volunteers
Foster Care
Certifications
Partial Hospitalization Training inkind
School Based Mental Health
Outpatient Mental Health
Early Learning
Outcomes
Crisis Services
resources finance funders

Volunteers

Partial Hospitalization Training inkind
Operations
Operations
Operations
For a staff
For a staff
Foster Care
Certifications
Partial Hospitalization Training inkind
Operations
Operations
For a staff
Foster Care
Certifications
Partial Hospitalization Training inkind
Operations
Operations
For a staff
Foster Care
Certifications
Partial Hospitalization Training inkind
Operations
Operations
For a staff
For a sta

The Mission of Child Focus, Inc. is to join with communities in strengthening families and improving the quality of life for children.



